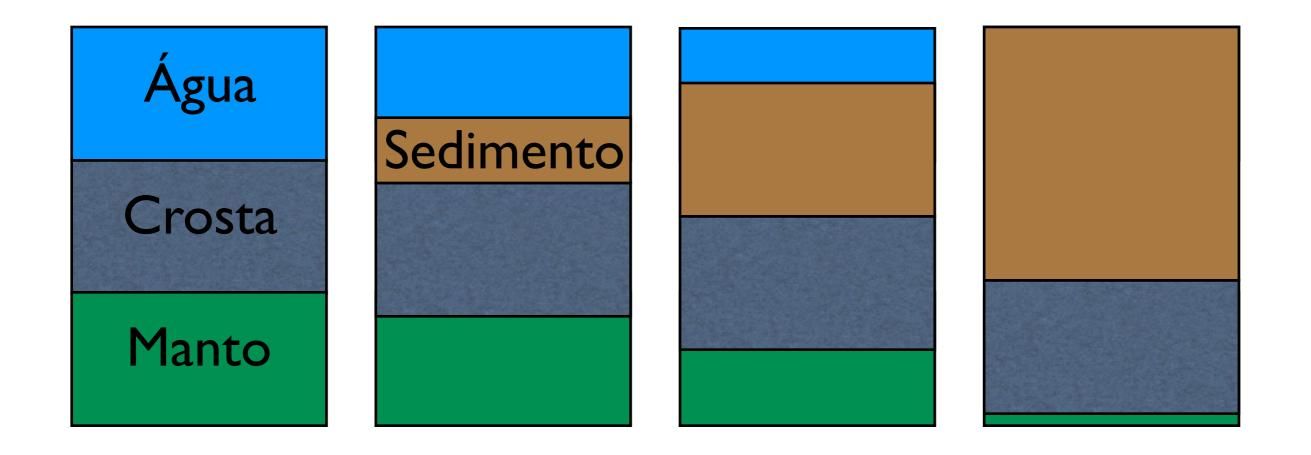
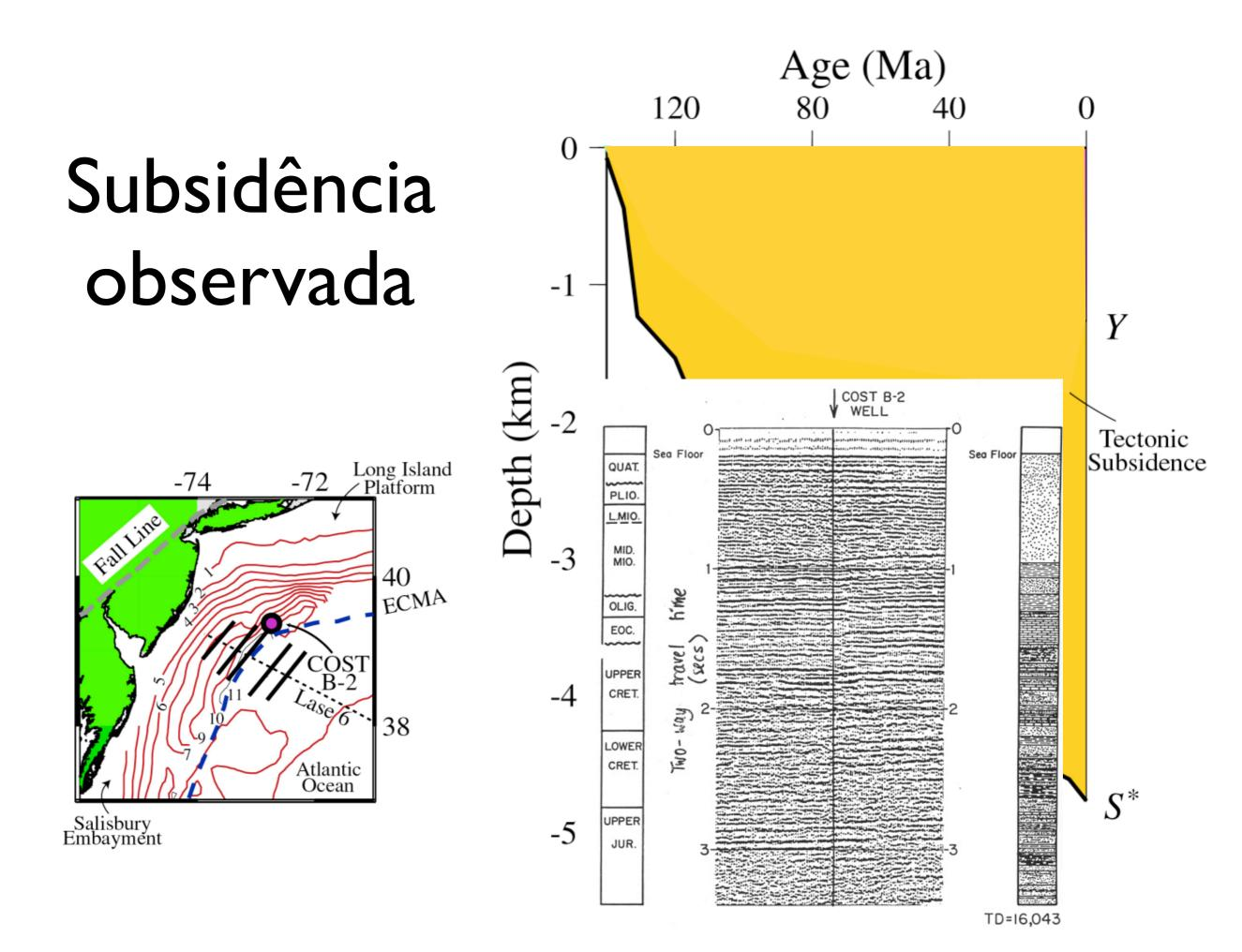
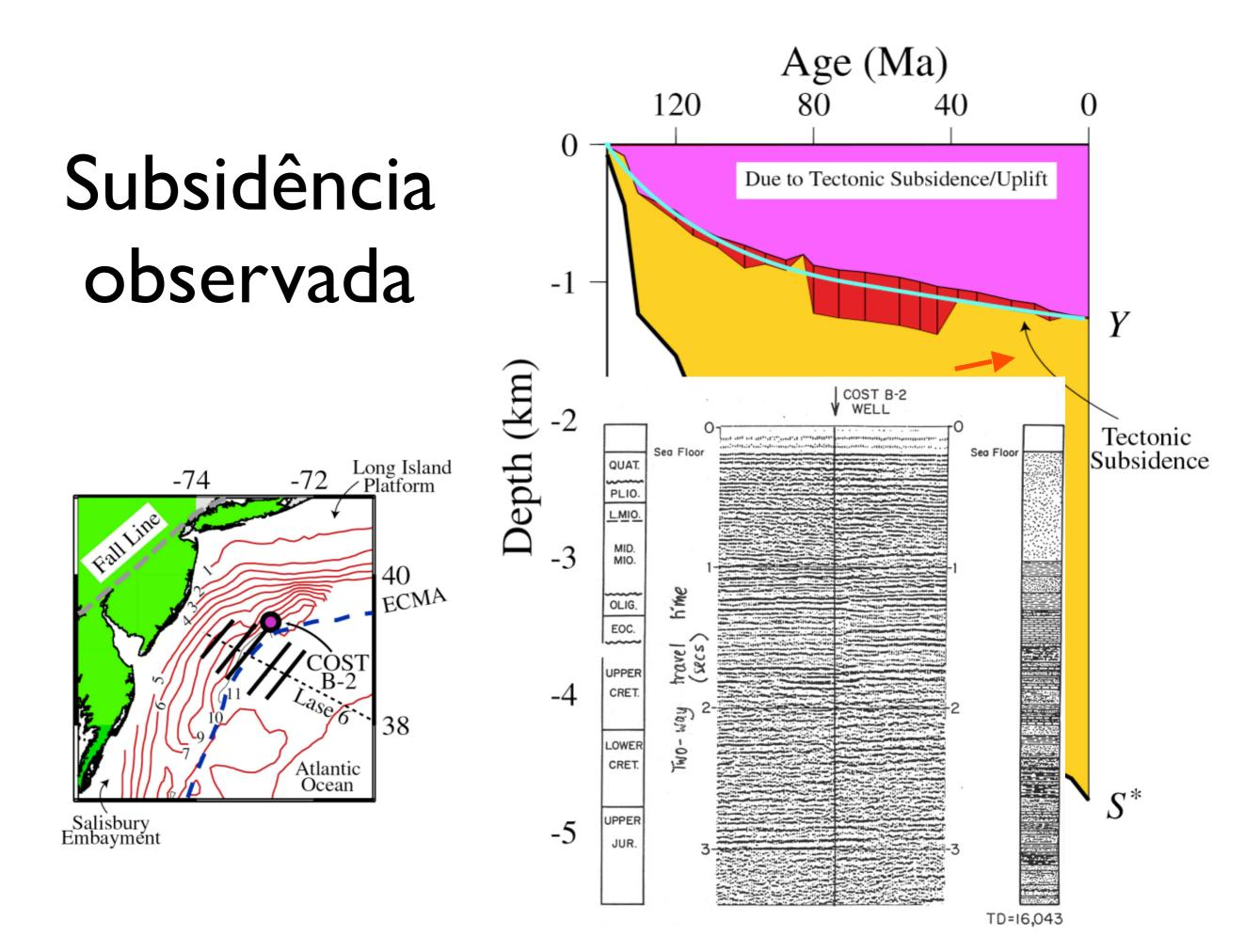
Modelos Quantitativos de Bacias Sedimentares AGG0314


Aula 9 - Modelos de extensão continental - Parte I Estiramento uniforme e instantâneo

Subsidência das bacias sedimentares









Geophys. J. R. astr. Soc. (1971) 24, 325-350

Thermal Effects of the Formation of Atlantic Continental Margins by Continental Break up

Piter Mohn

Norman H. Sleep

(Received 1971 July 29)

Summary

The thermal history of Atlantic continental margins resembles that of the oceanic crust as it spreads away from a mid-oceanic ridge, since the margin was formed when a ridge began spreading beneath a pre-existing continent. During break-up the thickness of the continental crust along the new margin was reduced by subareal erosion and subcrustal processes. Afterwards the continental shelf subsided, probably due to thermal contraction of the lithosphere. The observed subsidence rate on the Atlantic and Gulf coasts of the United States declined exponentially with a time constant of about 50 My, as it does for ridges. Except for the Florida peninsula, deviations of the observed sedimentation from a smooth curve with respect to time could be associated with eustatic changes and variations in the supply of sediments. The subsidence rate of basins in the mid-continent of North America also decreases with a 50 My time constant. In Kansas a subcrustal process must have thinned the crust and initiated subsidence as a sequence of thinly bedded sediments beneath the basin is uneroded.

Introduction

At Atlantic continental margins a steep continental slope truncates older structures. These margins are considered to form when a proto-continent breaks up and drifts apart.

Large amounts of oceanographic and seismic data indicate that the upper 100 km of the Earth, the lithosphere, drifts over the asthenosphere as a rigid slab, while new material is brought up at mid-ocean ridges (e.g. Isacks *et al.* 1968). Atlantic type margins thus form when a mid-ocean ridge begins spreading beneath a continent. The thermal processes at mid-ocean ridges are now well enough understood, that the thermal effects of continental break up on the evolution of the continental margin can be examined and compared with observed data.

This paper is concerned only with the subsidence phase of margin evolution where the continental and oceanic plates are strongly coupled. Folded margins and geosynclines are beyond the scope of this report.

The evolution of Atlantic type margins can be studied by comparing margins of various ages (See, Heezen 1968), and by the examination of the sedimentary record as seen in well cores on margins (Vogt & Ostenso 1967). The latter approach was adopted for this paper. A mathematical model for the evolution of sudsidence rate with time was constructed and compared with observed data from the Atlantic, Florida, and Gulf coasts of the United States, and several basins in the mid-continent region of North America.

Dan McKenzie



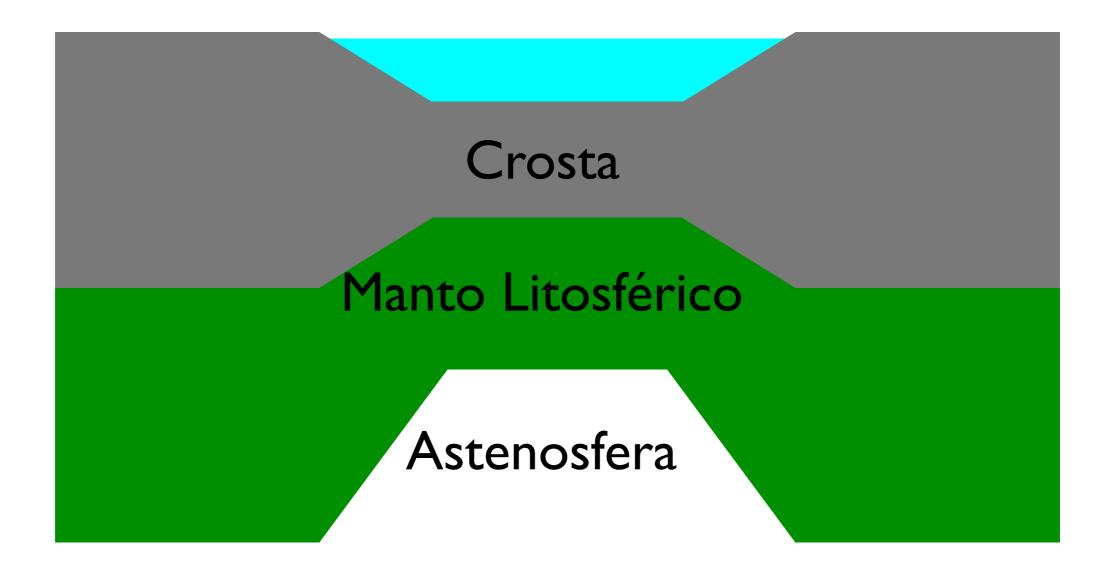
SOME REMARKS ON THE DEVELOPMENT OF SEDIMENTARY BASINS

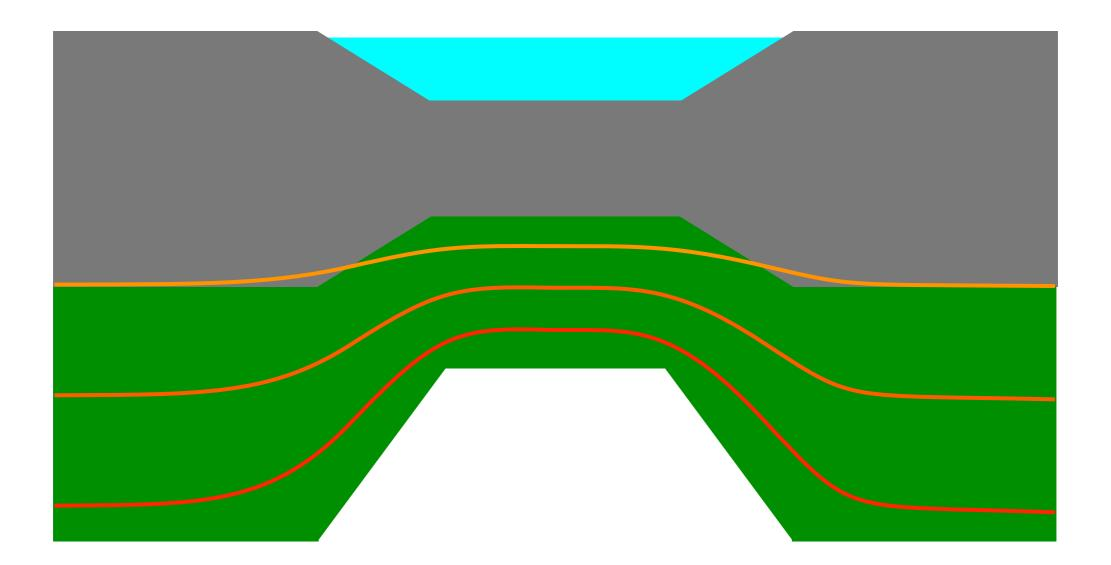
DAN McKENZIE

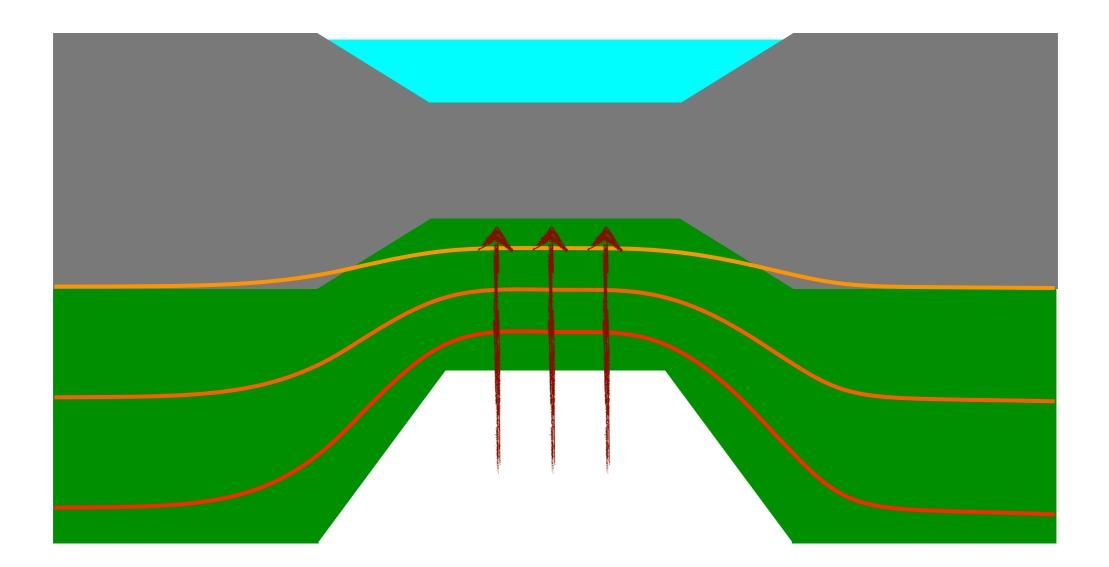
Department of Geodesy and Geophysics, Madingley Rise, Madingley Road, Cambridge (England)

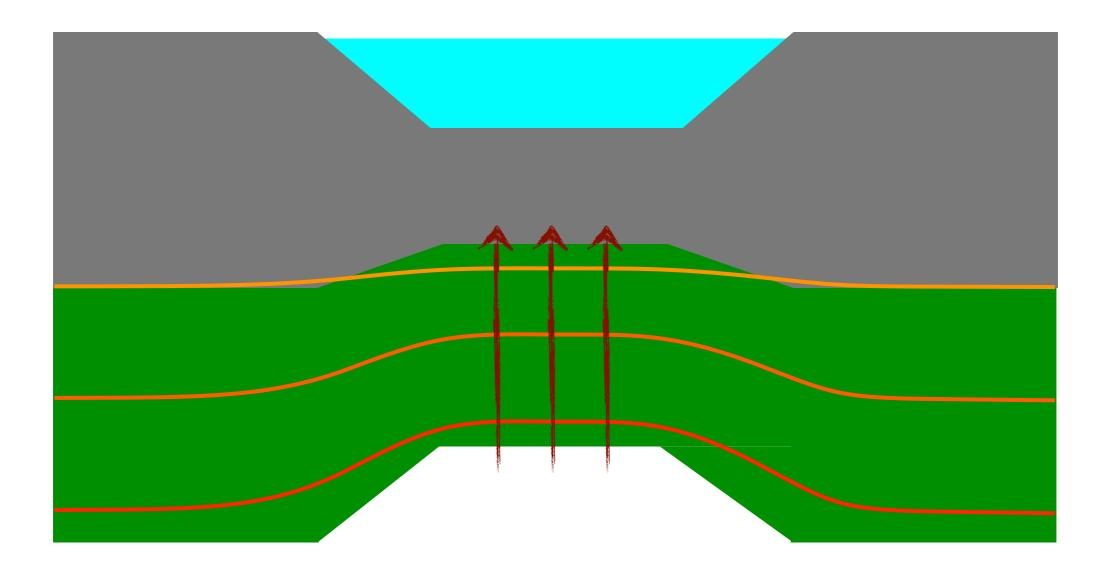
Received December 14, 1977 Revised version received March 27, 1978

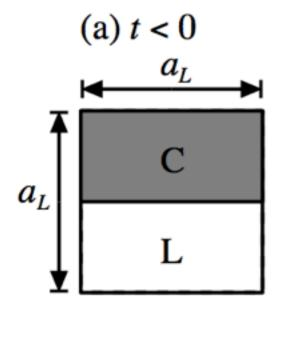


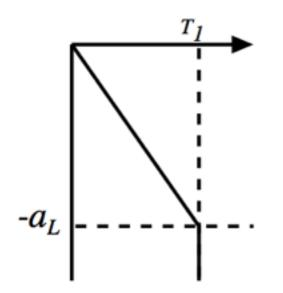


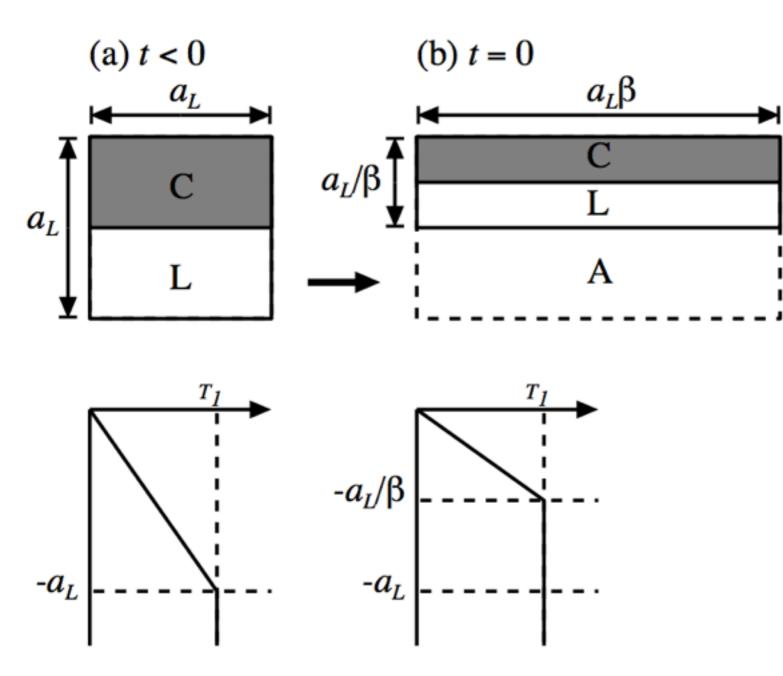


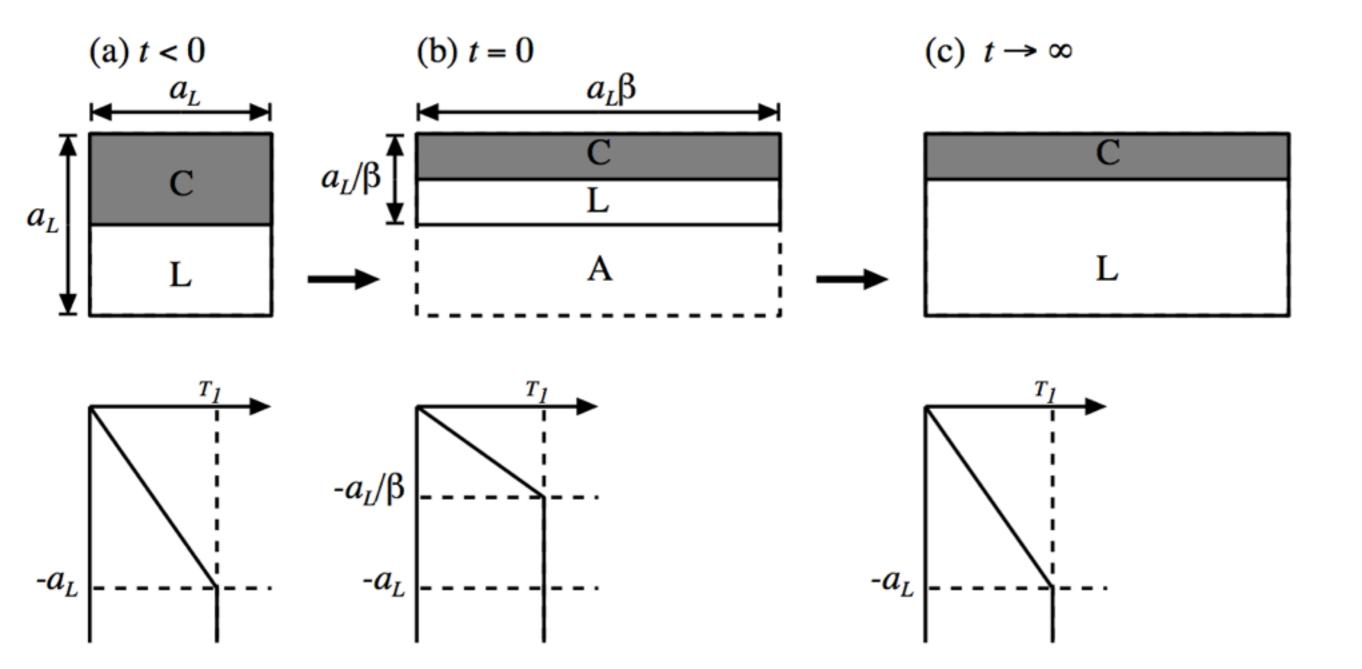


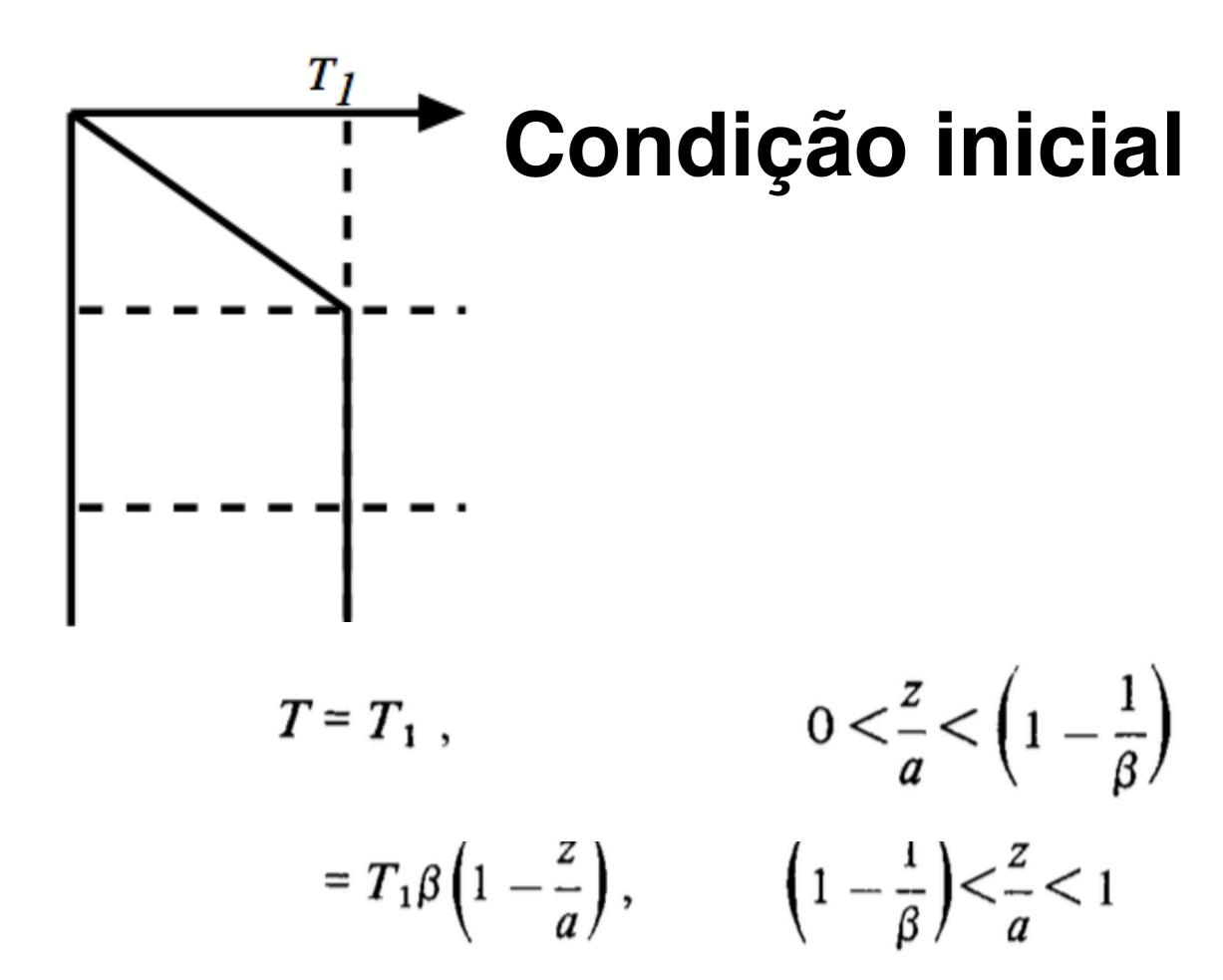








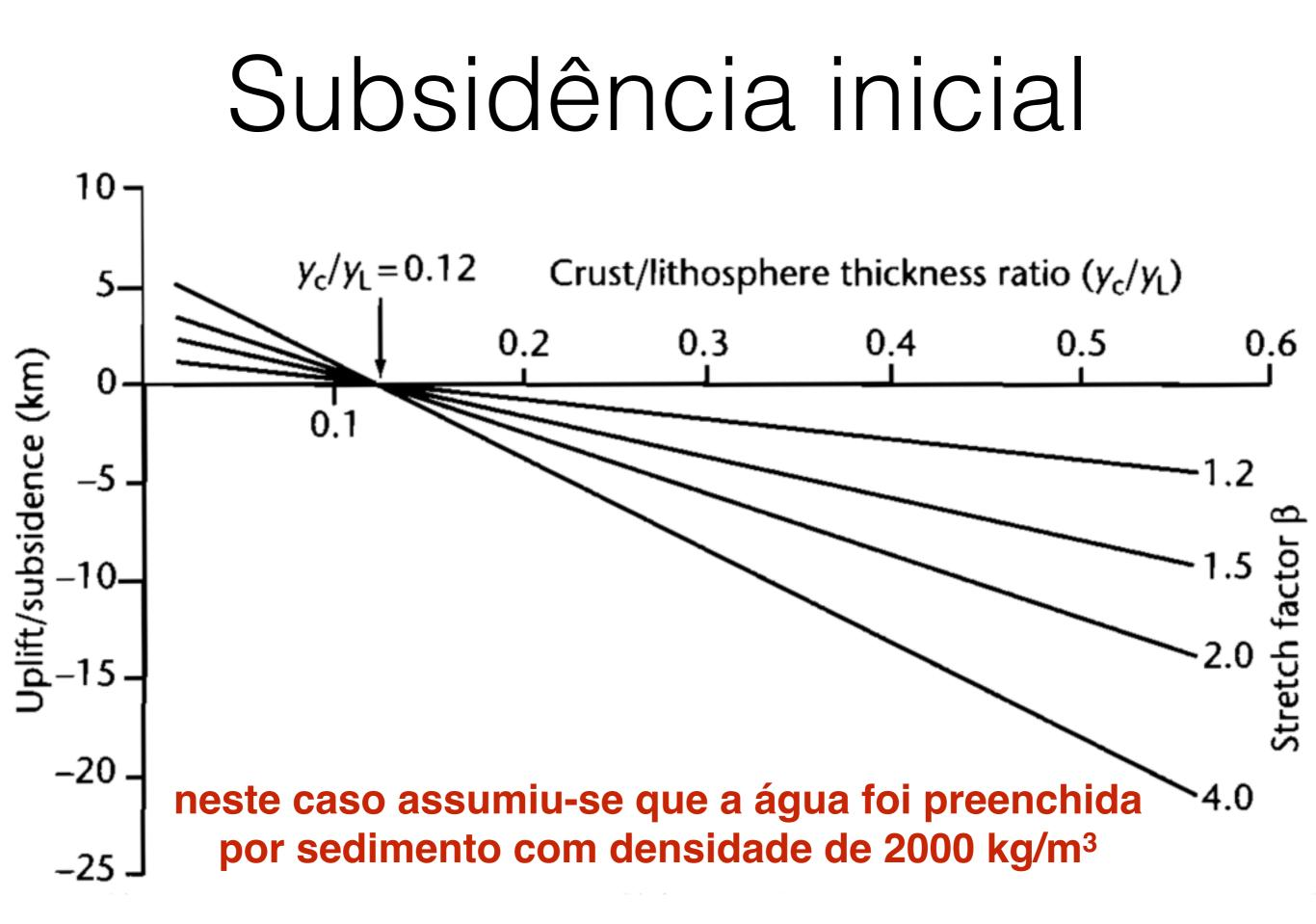




Subsidência inicial

$$S_{i} = \frac{a \left[(\rho_{m} - \rho_{c}) \frac{h_{c}}{a} \left(1 - \frac{\alpha T_{1} h_{c}}{2a} \right) - \frac{\rho_{m} \alpha T_{1}}{2} \right] \left(1 - \frac{1}{\beta} \right)}{\rho_{m} (1 - \alpha T_{1}) - \rho_{w}}$$

(no artigo do McKenzie há um pequeno erro de digitação!)

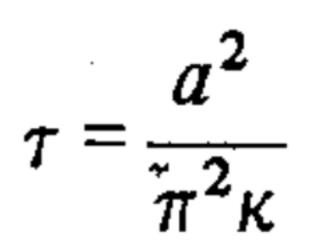


Evolução da estrutura térmica

$$\frac{T}{T_1} = 1 - \frac{z}{a} + \frac{2}{\pi} \sum_{n=1}^{\infty} \frac{(-1)^{n+1}}{n} \left[\frac{\beta}{n\pi} \sin \frac{n\pi}{\beta} \right]$$

$$\times \exp\left(\frac{-n^2 t}{\tau}\right) \sin \frac{n\pi z}{a}$$

Solução obtida por série de Fourier.



Fluxo térmico
$$F(t) = -k\frac{dT}{dz}$$

$$F(t) = \frac{kT_1}{a} \left\{ 1 + 2\sum_{n=1}^{\infty} \left[\frac{\beta}{n\pi} \sin \frac{n\pi}{\beta} \right] \exp\left(-\frac{n^2 t}{\tau}\right) \right\}.$$

Subsidência térmica

$$S_t = e(0) - e(t)$$

$$e(t) = \frac{a\rho_0 \alpha T_1}{\rho_0 - \rho_w} \left\{ \frac{4}{\pi^2} \sum_{m=0}^{\infty} \frac{1}{(2m+1)^2} \times \left[\frac{\beta}{(2m+1)\pi} \sin \frac{(2m+1)\pi}{\beta} \right] \exp\left(-(2m+1)^2 \frac{t}{\tau}\right) \right\}$$