## ARTICLE IN PRESS

Ecosystem Services #vol# (xxxx) xxxx-xxxx

ELSEVIER

Contents lists available at ScienceDirect

## **Ecosystem Services**

journal homepage: www.elsevier.com/locate/ecoser



# A proposed framework for assessing ecosystem goods and services from planted forests

Himlal Baral<sup>a,c,\*</sup>, Manuel R. Guariguata<sup>b</sup>, Rodney J. Keenan<sup>c</sup>

- <sup>a</sup> Centre for International Forestry Research (CIFOR), Bogor, Indonesia
- <sup>b</sup> Centre for International Forestry Research (CIFOR), Lima, Peru
- <sup>c</sup> Department of Forest and Ecosystem Science, University of Melbourne, Parkville, Victoria 3010, Australia

#### ARTICLE INFO

#### Keywords: Planted forests Ecosystem services Ecosystem service assessment Carbon Biodiversity

#### ABSTRACT

The planting of forests has been met with both scepticism and support in international forest policy and management fora. Discussions regarding the values of plantations for extrinsic purposes such as timber supply, carbon sequestration, water quality and biodiversity conservation, reveal widely varying opinions across and within different settings. Recent research highlights the role of planted forests in providing multiple ecosystem services to human society. However, there has been little assessment of ecosystems services, partly due to lack of suitable frameworks and evaluation tools. Planted forests generally have low ecosystem services values initially and are more vulnerable to erosion and other impacts of mismanagement than natural forests. Careful monitoring of change in ecosystem services values over time is therefore vital to investors and all stakeholders in plantations. Drawing on lessons derived from ecosystem services assessment for various land use types, here we propose an easy-to-apply framework to assess ecosystem services from planted forests that could be used in various planted forest types around the world. A necessary next step for researchers and practitioners is to test the proposed framework under various settings.

#### 1. Introduction

Planted forests are becoming an increasingly important part of the global forest estate. Commercial timber supplies from natural forests seem to have peaked (Warman, 2014) while supplies from planted forests are increasing (Boucher and Elias, 2014; Warman, 2014) and will have to increase further to meet future global timber supply needs (Payn et al., 2015). In fact, planted forests were estimated in 2010 to cover 278 million ha globally and are expanding, while the area of natural forests continues to decline (Keenan et al., 2015). Planted forests are expected to play a key role in achieving recently adopted, global restoration targets such as the Bonn Challenge (to restore 150 million ha of degraded and deforested land by 2020) and the New York Declaration on Forests as well as the objectives of Article 5 of the Paris Climate Change Agreement. As a whole, planted forests have the potential to provide a wide array of goods, services, ecological functions as well as direct benefits to society and the environment. The Food and Agriculture Organization of the United Nations defines planted forests as those 'composed of trees established through planting or seeding by human intervention' (FAO, 2014). Although there is evidence of conversion of natural-to-planted forests in the tropics and subtropics (e.g., Ainembabazi and Angelsen, 2014; Zamorano-Elgueta et al., 2015), loss of natural forest in these two biomes is primarily driven by agricultural expansion (FAO, 2016).

Forest ecosystem services (ES) include timber and non-timber forest products (provisioning services) and regulating, habitat or supporting services and cultural services (TEEB, 2010). Planted forests, either for productive or protective purposes, also have the potential to mitigate land degradation (e.g. Stanturf et al., 2014). Demand for regulating services such as carbon sequestration and water regulation, and for cultural services such as recreation and spiritual values, are expected to rise because of both increasing global population and rising standards of living (FAO, 2010; Miura et al., 2015). Therefore, the role of planted forests as ES providers has attracted increasing attention (Brockerhoff et al., 2008, 2013; Bauhus et al., 2010; Yao et al., 2014; Vihervaara et al., 2012, Barua et al., 2014). Although the potential to enhance the ecosystem values of planted forests has been recognised for some time (Keenan et al., 1999), Lindenmayer et al. (2015) returned to this topic more recently. Yet there is still a need for developing tools and assessment frameworks to guide informed decision making. Vihervaara et al. (2012) provides important insights into stakeholder perceptions of ES from planted

E-mail addresses: h.baral@cgiar.org (H. Baral), m.guariguata@cgiar.org (M.R. Guariguata), rkeenan@unimelb.edu.au (R.J. Keenan).

http://dx.doi.org/10.1016/j.ecoser.2016.10.002

Received 1 December 2015; Received in revised form 14 September 2016; Accepted 5 October 2016 Available online xxxx

 $2212\text{-}0416/ \\ \textcircled{c} 2016 \text{ The Authors. Published by Elsevier B.V. This is an open access article under the CC BY license (http://creativecommons.org/licenses/by/4.0/).}$ 

<sup>\*</sup> Corresponding author.

forest (but it has been criticized for inadequate research design; Paruelo, 2012). Brockerhoff et al. (2013) review biodiversity-dependent ecosystem services and associated management options. Several other papers outline various aspects of ES associated with planted forests such as climate change adaptation (Ray et al., 2014), water conservation (Van Dijk and Keenan, 2007; Keenan and Van Dijk, 2010; Ferraz et al., 2013) and prioritisation of ES for conservation efforts (Moore, 2013). To our knowledge, a robust framework for assessing ES from planted forests is lacking. This paper aims to fill this gap.

Assessment of ES from planted forests can serve many purposes, including: (i) raising clarity and awareness of the relative importance of planted forests to policy makers, investors, environmental NGOs and local communities, (ii) improving the efficient use of limited funds by identifying where planted forests can achieve greatest benefits at lowest cost, (iii) supporting new opportunities to link planted forests with markets for ecosystem services, (iv) providing guidance for decision makers in understanding user preferences and the relative value that people place on ecosystem services, (v) generating information for designing planted forests so as to maximize their contribution to local communities, broader society and the global environment, and (vi) informing land use planning. In the approach outlined here, the values ascribed to various ES is determined by the beneficiaries of the particular ES, which range from local to national and global markets (Baral et al., 2013).

Here we review current approaches for identifying and assessing ES from various types of planted forests and propose a simple and pragmatic framework for assessing ES, applicable to any type of planted forests. To this end, we first review existing typologies of planted forests. Second, we re-visit classification systems and approaches used to assess ES and show their relevance to planted forests. Third, we construct a matrix where different types of planted forests are linked to specific ES. Finally, we propose an approach to assess ES from planted forests that is generalizable to a wide range of settings.

# 2. Planted forests – typologies and associated ecosystem services

A wide range of objectives, definitions, associated typologies and classifications for planted forests exist in the literature (Sohngen and Sedjo, 1999; Helms, 1998; Ingles et al., 2002; Evans, 2009; Batra and Pirard, 2015). Objectives are mainly based on (i) purpose, such as industrial use, environmental, agroforestry, farm forestry; (ii) species choice, such as monoculture or mixed species, hardwood or softwood, native or exotic species; (iii) management objectives such as production or environmental protection; (iv) rotation length - short (<10 yrs), medium (10 - 20 yrs), long (>20 yrs); (v) end use - e.g. timber, nontimber products, pulp, bioenergy; (vi) intensity of management intensive or extensively managed; (vii) scale of operation - large and contiguous or small and fragmented; (viii) ownership - company, communal, share farming, out growers. A broad classification of natural, semi natural and planted forests is commonly used to reflect the different capacity of various planted forests to supply ecosystem services (Fig. 1). It is important to note that planted forests generally differ from natural forests in species diversity, regeneration characteristics, ecosystem functioning and associated ecosystem services provision - especially in their early stages of establishment. However, in some cases, the number and types of ecosystem services from planted forest may be similar to those of natural forests - especially later in their establishment. A summary list of ecosystem services from planted forests is shown in Table 1.

The magnitude (or value) of ecosystem services provided by various types of planted forests may differ (see De Groot et al., 2010). For example, a plantation estate of exotic monoculture managed on a short rotation basis may ultimately provide high fibre supply but is likely to provide lower regulating and cultural services than a long rotation estate (Pirard et al., 2016) or than a mixed species or native tree

plantation (Felton et al., 2016). The human beneficiaries of provisioning, regulating and cultural services can also differ (Fig. 2).

#### 3. Revisiting the concepts - defining and classifying ES

Ecosystem services have been defined and classified in many ways and the ongoing debate about the implications of these classifications for assessment and valuation is well covered in the literature (MEA, 2005; Boyd and Banzhaf, 2007; Costanza, 2008; Fisher et al., 2009; Haines-Young and Potschin, 2009; Patterson and Coelheo, 2009; Baral et al., 2014). For our purposes, we use the definition and classification proposed by The Economics of Ecosystems and Biodiversity (TEEB), which defines ES as, 'the direct and indirect contributions of ecosystems to human well-being' (TEEB, 2010). TEEB classification replaced the 'supporting services' in the Millennium Ecosystem Assessment (MEA) with 'habitat and supporting' services, which helps to prevent double counting in ecosystem services audits. Other influential definitions and classifications frequently cited in environmental literature are listed in Appendix A. We use the TEEB classification as it has been much refined and shown to have great utility since the original classification of the MEA.

#### 4. Recent trends in assessing ES

To manage planted forests for multiple ES we must be able to recognize, quantify and value the full suite of services they provide. In the case of planted forests, this assessment process must start at or before establishment and continue through various stages of plantation development - so investors can keep track of their investment and foresters can adapt rapidly to changes in management needs. Since the publication of the Millennium Ecosystem Assessment (MEA, 2005) there has been rapid growth in the science of assessing ES and its application in land use planning (Nelson et al., 2009; Tallis and Polasky, 2009; Braat and de Groot, 2012; Crossman et al., 2012; Goldstein et al., 2012). Numerous global, national and sub-national initiatives on ES assessments are underway to make the concept of ES operational and linked to policy (UKNEA, 2011; IPBES, 2014; Ruckelshaus et al., 2013). A brief summary of these initiatives and associated outcomes is outlined in Table 3. Similarly, international NGOs, international donor organizations, and international financial institutions are involved in promoting ES assessments to link policy and decisions associated to ES (Perrings et al., 2010; World Bank, 2015). Recently, the President of the United States of America issued a memorandum requiring all Federal agencies to incorporate ecosystem services into Federal planning and decision making (White House, 2015). Moreover, business and private sector organizations are involved in assessing and valuing ecosystem services which they often refer to as 'natural capital' (BSR, 2014; WBCSD, 2014). In spite of the growing awareness and progress towards ES assessment, there are still difficulties in applying ES assessment to policy and decision making for investment (Knight et al., 2008; Laurans et al., 2013; MacDonald et al., 2014). This is mainly due to the wide diversity of approaches, unclear terminology that causes misunderstanding among non-specialists, lack of consensus about benefit of an ES approach for land use planning and conservation, high cost of implementation (Polasky et al., 2014) and too theoretical (Lele et al., 2013; Bull et al., 2016). The framework proposed here is intended to enhance communication and awareness and local stakeholder engagement, as well as sound information to

#### 5. Methods and tools for assessing and monitoring ES

Maintaining and enhancing the ES available from planted forests requires thorough assessment and documentation. Each particular ES can be assessed at different spatial and temporal scales in relation to their potential supply, demand and consumption, and using a range of

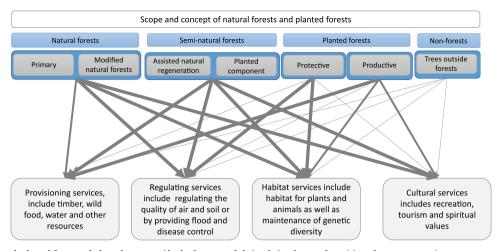


Fig. 1. Natural, semi-natural, planted forest and planted trees outside the forests, and their relative degree of provision of ecosystem services.

The thickness of the arrows indicates relative rate of delivery of ecosystem services (figure adapted from Carle and Holmgren, 2008; Brockerhoff et al., 2013; Ferraz et al., 2013).

indicators or metrics. This process usually involves two approaches, (i) qualitative assessment using expert or user opinion of the potential flow or capacity in relative terms such as increasing, stable and decreasing (Burkhard et al., 2012; Baral et al., 2014; Paudyal et al., 2015; van Oort et al., 2015; Zarandian et al., 2016), and (ii) quantitative assessments that require measurement of field-based biophysical outcomes, local and regional proxies, or their combination such as tonnes of C per ha or ML of water per ha (Nelson et al., 2009; Raudsepp-Hearne et al., 2010; Egoh et al., 2011; also see Appendix B for summary of recent studies on qualitative and quantitative assessment of ES) that are linked to societal benefits. The assessed values from both approaches are often transferred into a "GIS environment" and displayed in ES "flow maps" to produce spatially explicit results and analyse trade-offs and synergies in the provision of multiple ES (Baral et al., 2014). An alternative approach, monetary valuation, is becoming a popular ES assessment tool that can facilitate communicating the importance of ES to policy makers (Hayha et al., 2015). However, economic evaluation is also a part of quantitative assessments and so a separate categorisation may not be required. Qualitative assessments provide valuable insights from information not necessarily obvious from quantitative data, but can be subjective and error-prone and contingent on the knowledge and experience of the expert in a particular landscape (Baral et al., 2014; Paudyal et al., 2015). Quantitative assessments may be more reliable but usually require considerable financial and human resources. Qualitative assessments are useful for preliminary planning and understanding broad trends but quantitative assessments may be required for detailed planning, policy formulation and payment for ecosystem services mechanisms.

A number of tools have been developed for assessing multiple ES and display on maps, such as Integrated Valuation of Ecosystem Services and Trade-offs (InVEST, Tallis et al., 2014), the Multi-scale Integrated Models of Ecosystem Services (MIMES, Boumans and Costanza, 2008), Artificial Intelligence for Ecosystem Services (ARIES; Villa et al., 2009), Social Value of Ecosystems Services (SoLVES, Sherrouse et al., 2011) and the Toolkit for Ecosystem Service Site-Based Assessment (TESSA, Birch et al., 2014). These tools require qualitative and/or quantitative information about sink or flow of ES and often represented in maps. Detailed description of each tool and its associated strengths and limitations is beyond the scope of this paper. Bagstad et al. (2013) provide an overview of 17 popular ES assessment tools and evaluate their performance using eight criteria such as intended uses, services modelled, analytical approaches, data requirements and outputs, as well time requirements. The authors found that, (i) tools differed greatly in their performance against the evaluative criteria, (ii) a number of tools are feasible for immediate widespread use while other require development of supporting databases and, (iii) some complementarity exists as certain tools could be used together. The approaches and tools associated with ES assessment at a landscape scale can be useful in the sphere of planted forests, as proposed by Burkhard et al. (2010), Hayha et al. (2015) and Paudyal et al. (2015). For example, Burkhard's and Paudyal's approach to assessing the relative capacity of different land cover types can be applied to planted forests in the context of their provision of multiple

#### 6. Toward a framework for assessing ES from planted forests

Drawing from lessons from various ES frameworks and other relevant ES assessments described above we propose a simple framework to assess the provision of ES from planted forests (Fig. 3). It comprises three key components, (i) Silviculture and management for planted forests (Fig. 3a), (ii) ES classification using TEEB categories (Fig. 3b), and (iii) common approaches to assessing ES (Fig. 3c). First, the assessor defines the scope of the assessment and identifies the objectives and process of the assessment. Second, the key ES provided by planted forest are screened using one of the ES classification system (i.e. the TEEB classification suggested in Fig. 3b) and prioritised based on types of planted forest and management practices (Fig.3a). Third, beneficiaries of ecosystem services are determined, and an appropriate approach and tools selected depending on available time, data and resources (Fig. 3c). Finally, data on ES provision are analysed, synthesised and communicated to relevant stakeholders.

Clarification about the scope of the assessment including key questions such as underlying objectives, relevant actors, available/potential ES flows and sinks in the management area, can all be very useful. Other essential tasks at the scoping phase include ensuring adequate budget, data availability, suitable approaches, starting dates and frequency of measurements, and clarifying potential roles and responsibilities of different stakeholders (Rosenthal et al., 2014).

The monetary and non-monetary values of ES are dependent on the beneficiaries (Fisher et al., 2009; Bennett et al., 2009). That is, beneficiaries can vary from local land owners and communities to purchasers or users of ES in other parts of a catchment, or those at the scale of national or global markets (Fig. 2). The nature of the benefit also varies. For example, those purchasing ecosystem-based goods are generally receiving a private benefit (Baral et al., 2013). For services such as water regulation, carbon sequestration or biodiversity conservation, benefits go to a wider range of stakeholders, both public and private. Determining the beneficiaries of each ES is a key requirement as this allows focus on defining 'benefit relevant indicators' (Olander et al., 2015).

#### Table 1

List of Ecosystem Services (ES) from planted forests, description/indicators, beneficiaries, scale of production and unit of measurement. Letters in brackets represent The Economics of Ecosystem and Biodiversity (TEEB, 2010) ES categories: provisioning (P), regulating (R) and cultural (C) services. Scale): 'O' on-site (in situ delivery), 'L' local (offsite, 100 m–10 km), 'R' regional (10–1000 km), 'G' global (>1000 km). The provision of specific types of ES depends on a variety of factors such as type of planted forest (see Fig. 1), rotation age, species type, position in the landscape, and management intensity.

Ecosystem Service type	Description and relevant references	Beneficiary/use*	Scale <sup>*</sup>	Unit of measurement
Food (P)	Provision of wild foods such as mushrooms, berries, fruits (e.g., Evans, 2009;FAO,	Private/public	0	Number of foods or kg ha <sup>-1</sup>
Raw materials (P)	2010) Provision of raw materials for construction, pulp and wood, biofuels and essential oils (e.g., Carle and Holmgren, 2008; Buford and Neary,	Private	O	$m^3$ or tons $ha^{-1}$
Fresh water (P)	2010; FAO, 2010) Filtering, retention and storage of freshwater available for human consumption or industrial use (e.g., Baillie and Neary,	Public	O-R	$\rm ML~ha^{-1}~yr^{-1}$
Medicinal resources (P)	Availability of plants for traditional medicines as well as raw material for pharmaceutical industry (e.g., FAO, 2010)	Public	O-R	Number of species or kg ha <sup>-1</sup>
Local climate and air quality (R)	2010) Enhancement of rainfall and water availability at local scale, and regulating air quality by removing pollutants from atmosphere (e.g., Pramova et al., 2012)	Public	L-R	
Carbon sequestra- tion and storage (R)	Regulation of global climate by sequestering and storing greenhouse gases (e.g., Peng et al., 2014)	Public/Private	O-R	Mg ha <sup>-1</sup>
Moderation of extreme events (R)	Buffering against extreme weather events or natural hazards, such as floods storms and landslides, and hence reducing damaging impacts (e.g. Calder and Aylward, 2006)	Public	O- L	Number of events protected
Erosion prevention and mainte- nance of soil fertility (R)	Capacity to provide vital regulating services by preventing soil erosion (e.g., Oliveira et al., 2013)	Public/Private	0	ha yr <sup>-1</sup>
Pollination (R)	Capacity to support	Private/Public	O-R	Number of, or

Table 1 (continued)

Ecosystem Service type	Description and relevant references	Beneficiary/use	Scale <sup>*</sup>	Unit of measurement
	habitat for insects and birds that provide pollination and other services essential for the development of products, e.g. fruit, vegetables and seeds (e.g., Taki			impact of pollinating species
Water regulation (R)	et al., 2013) Provision of land cover and hence regulation of erosion and hydrology (e.g., Keenan and van Dijk, 2010)	Public /Private	O-R	m <sup>3</sup> ha <sup>-1</sup>
Biological control (R)	Habitat for natural fauna and flora that act as natural controls of predators and parasites (e.g., Nagaike, 2002)	Public/Private	O-R	Number of beneficial species
Habitat for species (H)	Habitat for a variety of native plants and animals (in biodiverse planted forests, e. g., Nagaike, 2002).	Public	O-R	Number of species present
Maintenance of genetic diversity (H)	Capacity to support high biodiversity – by number of species which makes them more genetically diverse than others	Public	O-G	
Recreation and mental and physical health (C)	Provision of scenic and natural landscapes that provide recreation areas important in maintaining mental and physical health (e. g., Dhakal et al., 2012; Smailes and Smith, 2001; Turner et al., 2011)	Public	O-L	
Tourism (C)	Natural ecosystems as sites for eco- tourism, outdoor sport, local tourism opportunities (e.g., Dhakal et al., 2012; Smailes and Smith, 2001; Turner et al., 2011)	Public/Private	O-R	Number of visitors yr <sup>-1</sup> , ; ha <sup>-1</sup> yr <sup>-1</sup>

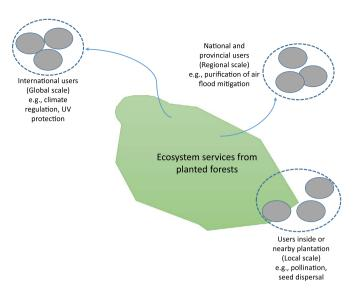
<sup>\*</sup> Adapted from Baral et al. (2013).

Undertaking an analysis of ES provision as well as status and trends under past and future management scenarios can also be valuable. Rosenthal et al. (2014) suggest that such a task should involve, (i) choosing appropriate analytical tools; (ii) defining alternative management scenarios; (iii) assessing trade-offs and synergies among different ES; and (iv) linking outcomes in terms of supply and value. Understanding trade-offs is critical, because many ES are not compatible with particular management practices. For example, intensive silvicultural practices in planted forests may enhance timber productivity and associated ecosystem goods while compromising biological diversity. In many cases, inputs and review from local experts and

(continued on next page)

Ecosystem Services xx (xxxx) xxxx-xxxx

H. Baral et al.



**Fig. 2.** Conceptual diagram showing local, regional and global users of regulating and cultural services produced by planted forests. Certain services are enjoyed at multiple scales, for example, climate regulation via carbon sequestration by planted forest is beneficial to local, regional and global users. See <u>Table 1</u> for ES provided by planted forests and <u>Table 2</u> for provision of ES from planted forests in relation to different land use.

other stakeholders can be helpful in refining practices to achieve desired outcomes (Rosenthal et al., 2014).

Synthesising results in an appropriate format and communicating to relevant stakeholders in an appropriate manner are both crucial to the application of any ES assessment undertaking. Results can be communicated in a variety of ways, such as direct reporting (e.g. to managers and plantation investors) web-based maps, conferences and workshops, and peer reviewed papers. Clear, targeted and contextualised communication of results can extend the impact of ES assessment (Rosenthal et al., 2014). A strong communication plan may include, but not be limited to, (i) identifying the target audience; (ii) choosing an approach appropriate to the target audience; (iii) selecting appropriate media such as visual displays, maps and figures.

#### 7. Final considerations

In this paper we reviewed the range of ES provided by planted forests and presented a conceptual framework to assess their delivery. As planted forests provide many ES beyond timber production and their expansion is increasing, effective planning and management of ES flows will require in the near future an improved evidence base. The three components of our framework outlined above follow a combination of methodologies used by Busch et al. (2012) and Baral et al. (2014). Yet our framework specifically covers the beneficiaries of ES while enabling both qualitative and quantitative assessments of ES sources and sinks in the context of planted forests. We recognize that this framework needs testing across various types of planted forests in different geographic locations. We close the paper with a few considerations for planning and management of ES of planted forests based on the available literature. A framework for assessment of ES in planted forest should enable users to design a special approach, process and methods to suit the particular needs of investors, local people, landscape and the predetermined objectives of the plantation project. The framework provided here is intended to be a valuable guide to enable users to discuss and then design an appropriate assessment approach for their particular landscape, forest, situation and needs. This guiding frame could be invaluable as a basis for participatory stakeholder process that could enhance transparency to all stakeholders, and encourage ongoing participation in collection of data and adaptive management of the plantation over time.

#### Table 2

Example of ecosystem services (ES) provided by intensively managed planted forests and qualitative comparison of services relative to native forests, peatlands and degraded or cleared land. The relative provision of ES may depend on many factors, such as species, objectives, site conditions and management regime, and so is indicative only (adapted from de Groot and van der Meer, 2010; Baral et al., 2013, 2014; Brockerhoff et al., 2013; Ferraz et al., 2013). See Table 1 for description of ecosystem services categories, beneficiaries and scale.

Ecosystem	Provision of ES from planted forests in relation to			
services	Native forests	Native grasslands	Managed pasture	Agriculture
Provisioning services				
Food Production	Lower	Lower	Similar	Lower
Timber production	Higher	Higher	Higher	Higher
Medicines	Lower	Lower	Higher	Higher
Freshwater	Lower	Higher	Lower	Higher
Regulating services				
Fresh air regulation	Lower	Higher	Higher	Higher
Carbon sequestration and storage	Higher	Higher	Higher	Higher
Groundwater recharge	Lower	Lower	Lower	Higher
Natural hazard regulation	Lower	Higher	Higher	Higher
Water purification	Lower	Lower	Higher	Higher
Disease regulation	Lower	?	Higher	Higher
Pollination	Lower	Lower	Lower	Higher
Erosion prevention and soil protection	Similar	Lower	Similar	Higher
Habitat or supporting				
<b>services</b> Habitat for	Lower	Lower	Higher	Higher
species Maintenance of genetic diversity	Lower	Lower	?	Higher
Cultural services				
Spiritual and religious values	Lower	Lower	?	?
Aesthetic values	Lower	Lower	?	?
Recreation and ecotourism	Lower	?	Higher	Higher

Certification of responsible forest management is now an established part of the forest management landscape (see Meijaard et al., 2011, 2014). Market pressures and community demands will require forest managers to demonstrate the benefits and impacts of planted forests on a range of values and services (see conceptual diagram, Fig. 2). However, reliable measurement, verification, and monitoring, and guarantee of the maintenance of ES are key requirements for certification (Meijaard et al., 2011, 2014).

Finally, there is considerable concern about negative effects of planted forests, which are often called ecosystem dis-services (Dunn, 2010) and not covered in this paper. For example, negative hydrological effects (Engel et al., 2005; Farley et al., 2005), weed infestation (Richardson and Rejmánek, 2011), water pollution (Baillie et al., 2015), soil erosion (Evans, 2009) or impacts of extensive industrial plantation development on communities, social values and food production. In our view, these are not the problem of planted forests per se but represent failures in policy planning, management and community engagement in the design and development of plantation

**Table 3**Some current international initiatives that shape the way ecosystem services are assessed and their influence in policy formulation.

Initiatives	Brief description/ aim	Influence on ES assessment and policy	Reference
UN Millennium Ecosystem Assessment (MEA)	A multilateral initiative aimed at detailing global and sub-global assessments of the links between ecosystem change and human wellbeing	Documents wide-spread impacts – leading to improved awareness - many government and non- governmental organizations started adopting	Tallis et al. (2009); Pistorius et al. (2012)
The Economics of Ecosystem and Biodiversity (TEEB)	To provide global assessment of economic benefits of biodiversity and ecosystem services, and the costs associated with their loss	this concept The launch of the TEEB reports has led to various countries initiating TEEB studies to demonstrate the value of their ecosystems and to encourage policy that recognizes and accounts for their ecosystem services and biodiversity	TEEB (2010)
UK National Ecosystem Assessment (UKNEA)	An analysis of the UK's natural environment in terms of the benefits it provides to society and continuing economic prosperity – commenced in mid-2009 and reported in June 2011 in an inclusive process involving many government, academic, NGO and private sector institutions.	Indicates policy options for high level policy makers to secure the continued delivery of the UK's ecosystem services; evidence base to policy makers to strengthen decision making and ensure effective management in the future; lessons applicable to globally	UKNEA (2011)
Intergovernmental Panel on Biodiversity and Ecosystem Services (IPBES)	A body committed to bridging the gap between science and policy, seeking to advise governments on how to halt further degradation	Provides a mechanism recognised by both the scientific and policy communities to synthesize, review, assess and critically evaluate relevant information and knowledge generated worldwide by governments,	http://www.ipbes. net/about-ipbes.html

(continued on next page)

Table 3 (continued)

Initiatives	Brief description/ aim	Influence on ES assessment and policy	Reference
A Long-Term	A network	academia, scientific organizations, non- governmental organizations and indigenous communities Integrates	http://www.alter-net
Biodiversity, Ecosystem and Awareness Research Network (ALTER-net)	linking 27 institutes from 18 European countries focusing on ecosystems services	research capacities across Europe: assessing changes in biodiversity, analysing the effect of those changes on ecosystem services and informing policymakers and the public about this at provides a European scale with global impact	info/
Natural Capital Project	A partnership combining research innovation at Stanford University and the University of Minnesota with the global reach of conservation science and policy at The Nature Conservancy and the World Wildlife Fund US	Has improved the state of ecosystem services and human well-being by integrating the values of nature into all major decisions affecting the environment; test and demonstrate how accounting for nature's benefits can support more sustainable investment and policy decisions	http://www. naturalcapitalproject org/

estates. Although information on the occurrence of such impacts is vital to investors in plantations, their incidence can be minimised by proper planning and appropriate dialogue with stakeholders. Following best practices and environmental guidelines can help to minimise effects of weed infestation and soil erosion. Approaches such as limiting planted forests to less than 20% in each catchment to reduce hydrological impacts, limiting use of chemical and fertilisers to reduce water pollution, choosing appropriate species with low weediness potential, using genetic conservation guidelines, incorporating biodiversity, habitat and social values into planted forest design and integrating with food production and/or conservation at local and landscape scales can overcome many of the concerns raised about planted forests.

#### Definition of key terms used in this paper

**Assessment:** The analysis and review of information derived from research for the purpose of helping someone in a position of responsibility to evaluate possible actions or think about a problem. Assessment means assembling, summarising, organising, interpreting,

Ecosystem Services xx (xxxx) xxxxx-xxxx

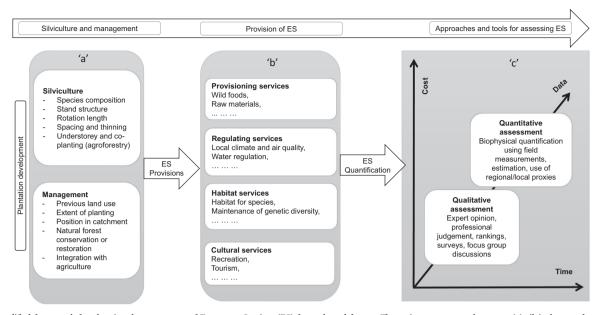


Fig. 3. A simplified framework for planning the assessment of Ecosystem Services (ES) from planted forests. The main components shown are (a) silviculture and management of planted forests, (b) potential ES from planted forests, and (c) common approaches to assessing ES, and associated time, data and cost.

The time, cost and data requirement depends on factors such as the number of services assessed and the size of the landscape and is indicative only (c) (figure adapted from TEEB, 2010; Busch et al., 2012; Baral et al., 2014; Olander et al., 2015).

and possibly reconciling pieces of existing knowledge and communicating them so that they are relevant and helpful to an intelligent but inexpert decision-maker (Parson, 1995).

H. Baral et al.

**Benefits:** Positive change in wellbeing from the fulfilment of needs and wants (TEEB, 2010).

**Biodiversity:** The variability among living organisms from all sources, including inter alia terrestrial, marine, and other aquatic ecosystems and the ecological complexes of which they are part, this includes diversity within species, between species, and of ecosystems (cf. Article 2 of the Convention on Biological Diversity, 1992).

**Ecosystem assessment:** A social process through which the findings of science concerning the causes of ecosystem change, their consequences for human well-being, and management and policy options are brought to bear on the needs of decision-makers (UK NEA, 2011).

**Ecosystem function:** Subset of the interactions between biophysical structures, biodiversity and ecosystem processes that underpin the capacity of an ecosystem to provide ecosystem services (TEEB, 2010).

**Ecosystem process:** Any change or reaction, which occurs within ecosystems, physical, chemical or biological. Ecosystem processes include decomposition, production, nutrient cycling, and fluxes of nutrients and energy (MEA, 2005).

**Ecosystem service:** The benefits that people obtain from ecosystems (MEA, 2005). The direct and indirect contributions of ecosystems to human well-being (TEEB, 2010). The concept of 'ecosystem goods and services' is synonymous with ecosystem services. The service flow in MEA's conceptual framework refers to the service actually used.

**Trade-offs:** Trade-offs among ecosystem goods and services occur when an increase in one service leads to a decrease in one or more other services, and can represent important externalities in current approaches to EGS management (Rodriguez et al., 2006; Bennett et al., 2009).

**Synergies:** Synergies occur when services either increase or decrease due to simultaneous response to the same driver or due to true interactions among services (Bennett et al., 2009; Chhatre and Agrawal, 2009).

**Demand of ecosystem services:** The sum of all ecosystem goods and services currently consumed or used in a particular area over a given time period (Burkhard et al., 2012).

**Supply of ecosystem services:** The capacity of a particular area to provide a specific bundle of ecosystem goods and services within a given time period. Here, capacity refers to the generation of the actually used set of natural resources and services (Burkhard et al., 2012).

### **Conflict of interest**

No potential conflict of interest was reported by the authors

#### Acknowledgements

This research was carried out by Centre for International Forestry Research as part of the CGIAR Research Program on Forests, Trees and Agroforestry and partly funded by the UK Department for International Development (DFID) through the KNOWFOR program, and by the Australian Centre for International Agricultural Research.

#### Appendix A. Supplementary material

Supplementary data associated with this article can be found in the online version at doi:http://dx.doi.org/10.1016/j.ecoser.2016.10.002.

#### References

Ainembabazi, J.H., Angelsen, A., 2014. Do commercial forest plantations reduce pressure on natural forests? Evidence from forest policy reforms in Uganda. For. Policy Econ. 40, 48–56.

Bagstad, K.J., Semmens, D.J., Waage, S., Winthrop, R., 2013. A comparative assessment of decision-support tools for ecosystem services quantification and valuation. Ecosyst. Serv. 5, 27–39.

Baillie, B., Neary, D.G., 2015. Water quality in New Zealand's planted forests: a review. N.Z. J. For. Sci. 45, 7.

Baillie, B.R., Neary, D.G., Gous, S., Rolando, C.A., 2015. Aquatic fate of aerially applied hexazinone and terbuthyla- zine in a New Zealand planted forest. J. Sustain. Watershed Sci. Manag. 2 (2), 118–129.

Baral, H., Keenan, R.J., Stork, N.E., Kasel, S., 2014. Measuring and managing ecosystem goods and services in changing landscapes: a south-east Australian perspective. J. Environ. Plan. Manag. 57, 961–983.

Baral, H., Keenan, R.J., Fox, J.C., Stork, N.E., Kasel, S., 2013. Spatial assessment of ecosystem goods and services in complex production landscapes: a case study from South-eastern Australia. Ecol. Complex. 13, 35–45.

Barua, S.K., Lehtonen, P., Pahkasalo, T., 2014. Plantation vision: potentials, challenges and policy options for global industrial forest plantation development. Int. For. Rev. 16, 117–127.

- Batra, P., Pirard, R., 2015. Is a Typology for Planted Forests Feasible, or Even Relevant?. Centre for International Forestry Research (CIFOR), Bogor, Indonesia.
- Bauhus, J., Pokorny, B., Van der Meer, P., Kanowski, P.J., Kanninen, M., 2010. Ecosystem goods and services—the key for sustainable plantationsEcosystem Goods and Services from Plantation Forests. Earthscan, London, UK.
- Bennett, E.M., Peterson, G.D., Gordon, L.J., 2009. Understanding relationships among multiple ecosystem services. Ecol. Lett. 12, 1394–1404.
- Birch, J.C., Thapa, I., Balmford, A., Bradbury, R.B., Brown, C., Butchart, S.H.M., Gurung, H., Hughes, F.M.R., Mulligan, M., Pandeya, B., Peh, K.S.-H., Stattersfield, A.J., Walpole, M., Thomas, D.H.L., 2014. What benefits do community forests provide, and to whom? A rapid assessment of ecosystem services from a Himalayan forest. Nepal. Ecosyst. Serv. 8, 118–127.
- Boucher, D., Elias, P., 2014. Planting for the Future How Demand for Wood Products
  Could Be Friendly to Tropical Forests. Union of Concerned Scientists, Cambridge,
  MA, USA.
- Boumans, R., Costanza, R., 2008. The Multiscale Integrated Earth Systems Model (MIMES): the dynamics, modeling and valuation of ecosystem services. In: Van Bers, C., Petry, D., Pahl-Wostl, C. (Eds.), Biol. Conserv. 141, 1–3.
- Boyd, J., Banzhaf, S., 2007. What are ecosystem services? The need for standardized environmental accounting units. Ecol. Econ. 63, 616–626.
- Braat, L.C., de Groot, R., 2012. The ecosystem services agenda: bridging the worlds of natural science and economics, conservation and development, and public and private policy. Ecosyst. Serv. 1, 4–15.
- Brockerhoff, E.G., Jactel, H., Parrotta, J.A., Ferraz, S.F.B., 2013. Role of eucalypt and other planted forests in biodiversity conservation and the provision of biodiversityrelated ecosystem services. For. Ecol. Manag. 301, 43–50.
- Brockerhoff, E., Jactel, H., Parrotta, J., Quine, C., Sayer, J., 2008. Plantation forests and biodiversity: oxymoron or opportunity? Biodivers. Conserv. 17, 925–951.
- Buford, A.M., Neary, D.G., 2010. Sustainable biofuels from forests: meeting the challenge. Biofuels and Sustainability Reports. Ecological Society of America
- Bull, J., Jobstvogt, N., Böhnke-Henrichs, A., Mascarenhas, A., Sitas, N., Baulcomb, C., Lambini, C., Rawlins, M., Baral, H., Zähringer, J., 2016. Strengths, weaknesses, opportunities and threats: a swot analysis of the ecosystem services framework. Ecosyst. Serv. 17, 99–111.
- Burkhard, B., Kroll, F., Nedkov, S., Müller, F., 2012. Mapping ecosystem service supply, demand and budgets. Ecol. Indic. 21, 17–29.
- Burkhard, B., Petrosillo, I., Costanza, R., 2010. Ecosystem services bridging ecology, economy and social sciences. Ecol. Complex. 7, 257–259.
- Busch, M., La Notte, A., Laporte, V., Erhard, M., 2012. Potentials of quantitative and qualitative approaches to assessing ecosystem services. Ecol. Indic. 21, 89–103.
- Calder, I.R., Aylward, B., 2006. Forests and floods in support of an evidence-based approach to watershed and integrated flood management. Water Int. 31, 544–547.
- Carle, J., Holmgren, P., 2008. Wood from planted forests: a global outlook 2005–2030. For. Prod. J. 58 (12). 6–18.
- Chhatre, A., Agrawal, A., 2009. Trade-offs and synergies between carbon storage and livelihood benefits from forest common. Proc. Natl. Acad. Sci. USA 106, 17667–17670.
- Costanza, R., 2008. Ecosystem services: multiple classification systems are needed. Biol. Conserv. 141, 350–352.
- Crossman, N.D., Burkhard, B., Nedkov, S., 2012. Quantifying and mapping ecosystem services. Int. J. Biodivers. Sci. Ecosyst. Serv. Manag. 8, 37–41.
- de Groot, R.S., Alkemade, R., Braat, L., Hein, L., Willemen, L., 2010. Challenges in integrating the concept of ecosystem services and values in landscape planning, management and decision making. Ecol. Complex 7, 260–272.
- Dhakal, B., Yao, R., Turner, J.A., Barnard, T., 2012. Recreational users' willingness to pay and preferences for changes in planted forest features. For. Policy Econ. 17, 34–44.
- Dunn, R.R., 2010. Global mapping of ecosystem disservices: the unspoken reality that nature sometimes kills us. Biotropica 42, 555–557.
- Egoh, B.N., Reyers, B., Rouget, M., Richardson, D.M., 2011. Identifying priority areas for ecosystem service management in South African grasslands. J. Environ. Manag. 92, 1642–1650
- Engel, V., Jobbágy, E.G., Stieglitz, M., Williams, M., Jackson, R.B., 2005. Hydrological consequences of Eucalyptus afforestation in the Argentine Pampas. Water Resour.
- Evans, J., 2009. Planted Forests: Uses, Impacts and Sustainability. CAB International and Food and Agriculture Organization of the United Nations (FAO), Rome.
- FAO , 2010. Planted Forests in Sustainable Forest Management: A Statement of Principles. Rome, Food and Agricultural Organisation
- FAO, 2014. Planted Forests, Food and Agriculture Organization of the United Nations. Available at: (http://www.fao.org/forestry/plantedforests/en/) (accessed on 14 August 2014).
- FAO, 2016. Global Forest Resources Assessmet 2015. How are the World's Forests Changing?. Food and Agriculture Organization of the United Nations, Rome.
- Farley, K.A., Jobbágy, E.G., Jackson, R.B., 2005. Effects of afforestation on water yield: a global synthesis with implications for policy. Glob. Change Biol. 11, 1565–1576.
- Felton, A., Nilsson, U., Sonesson, J., et al., 2016. Replacing monocultures with mixed species stands: ecosystem service implications of two production forest alternatives in Sweden. Ambio 45, 124e139.
- Ferraz, S.F.B., de Paula Lima, W., Bozetti Rodrigues, C., 2013. Managing forest plantation landscapes for water conservation. For. Ecol. Manag 301, 58–66.
- Fisher, B., Turner, R.K., Morling, P., 2009. Defining and classifying ecosystem services for decision making. Ecol. Econ. 68, 643–653.
- Goldstein, J., Caldarone, G., Duarte, T.K., Ennaanay, D., Hannahs, N., Mendoza, G., Polasky, S., Wolny, S., Daily, G.C., 2012. Integrating ecosystem services into land-use planning. Proc. Natl. Acad. Sci. 10(9), 7565–7570
- Haines-Young, R., Potschin, M., 2009. Methodologies for Defining and Assessing

- Ecosystem Services. University of Nottingham, Nottingham.
- Häyhä, T., Franzese, P.P., Paletto, A., Fath, B.D., 2015. Assessing, valuing, and mapping ecosystem services in Alpine forests. Ecosyst. Serv. 14, 12–23.
- The Dictionary of Forestry. In: Helms, J.A. (Ed.), . The Society of American Forester and CABI Publishing, Wallington, UK.
- Ingles, A., Shepherd, G., Applegate, G., Parrotta, J., Poulsen, J., Evans, J., Bazett, M., Dudley, N., Nasi, R., Mansourian, S., 2002. Typology of planted forests. Presented at UNFF 2. 4–15 March 2002. Centre for International Forestry Research (CIFOR), Bogor, Indonesia.
- IPBES, 2014. . About IPBES available online <a href="http://www.ipbes.net/about-ipbes.html">http://www.ipbes.net/about-ipbes.html</a> (accessed on 19 December 2014).
- Keenan, R.J., Van Dijk, A., 2010. Planted forests and water. In: Bauhus, J., van der Meer, P., Kanninen, M. (Eds.), Ecosystem Goods and Services from Plantation Forests. Earthscan, London and New York, 77–95.
- Keenan, R.J., Lamb, D., Parrotta, J., Kikkawa, J., 1999. Ecosystem management in tropical timber plantations: satisfying economic, conservation and social objectives. J. Sustain. For. 9, 117–134.
- Keenan, R.J., Reams A, G., Achard, F., Freitas, J.V. De, Grainger, A., Lindquist, E., 2015.
  Forest ecology and management dynamics of global forest area: results from the FAO global forest resources assessment 2015. For. Ecol. Manag. 352, 9–20.
- Knight, A., Cowling, R.M., Rouget, M., Balmford, A., Lombard, A.T., Campbell, B.M., 2008. Knowing but not doing: selecting priority conservation areas and the research—implementation gap. Conserv. Biol. 22, 610–617.
- Laurans, Y., Rankovic, A., Billé, R., Pirard, R., Mermet, L., 2013. Use of ecosystem services economic valuation for decision making: questioning a literature blindspot. J. Environ. Manag. 119, 208–219.
- Lele, S., Springate-Baginski, O., Lakerveld, R., Deb, D., Dash, P., 2013. Ecosystem services: origins, contributions, pitfalls, and alternatives. Conserv. Soc. 11, 343.
- Lindenmayer, D., Messier, C., Paquette, A., Hobbs, R.J., 2015. Managing tree plantations as novel socio-ecological systems: australian and North American perspectives. Can. J. For. Res.. http://dx.doi.org/10.1139/cjfr-2015-0072.
- MacDonald, D.H., Bark, R.H., Coggan, A., 2014. Is ecosystem service research used by decision-makers? A case study of the Murray-Darling Basin, Australia. Landsc. Ecol. 29, 1447–1460.
- MEA, 2005. Ecosystem and Human Well-being: Synthesis. Island Press, Washington, DC.
- Meijaard, E., Sheil, D., Guariguata, M.R., Nasi, R., Sunderl, T., Putzel, L., 2011.
  Ecosystem Services Certification, Opportunities and Constraints. Bogor Indonesia,
  CIFOR. 66.
- Meijaard, E., Wunder, S., Guariguata, M.R., Sheil, D., 2014. What scope for certifying forest ecosystem services? Ecosyst. Serv. 7, 160–166.
- Miura, S., Amacher, M., Hofer, T., San-Miguel-Ayanz, J., Thackway, R., 2015. Protective functions and ecosystem services of global forests in the past quarter-century. For. Ecol. Manag. 352, 35–46. http://dx.doi.org/10.1016/j.foreco.2015.03.039.
- Moore, R., 2013. Prioritizing Ecosystem service protection and conservation efforts in the forest plantations of the Red Hills. Agric. Resour. Econ. Rev. 42 (1), 225–250.
- Nagaike, T., 2002. Differences in plant species diversity between conifer (*Larix kaempferi*) plantations and broad leaved (*Quercus crispula*) secondary forests in central Japan. For. Ecol. Manag 168, 111–123.
- Nelson, E., Mendoza, G., Regetz, J., Polasky, S., Tallis, H., Cameron, D.R., Chan, K.M.A., Daily, G.C., Goldstein, J., Kareiva, P.M., Lonsdorf, E., Naidoo, R., Ricketts, T.H., Shaw, M., 2009. Modeling multiple ecosystem services, biodiversity conservation, commodity production, and tradeoffs at landscape scales. Front. Ecol. Environ. 7, 4–11
- Olander, L., Johnston, R.J., Tallis, H., Kagan, J., Maguire, L., Polasky, S., Urban, D., Boyd, J., Wainger, L., Palmer, M., 2015. Best Practices for Integrating Ecosystem Services into Federal Decision Making. Duke University National Ecosystem Services Partnership, Durham, NC, USA.
- Oliveira, A.H., Silva, M.L.N., Curi, N., Avanzi, J.C., Gustavo Klinke Neto, G.K., Araújo, E.F., 2013. Water erosion in soils under eucalyptus forest as affected by development stages and management systems. Ciênc. Agrotec. 37 (2), 159–169.
- Parson, E.A., 1995. Integrated assessment and environmental policy making, in pursuit of usefulness. Energy Policy 23, 463–476.
- Paruelo, J.M., 2012. Ecosystem services and tree plantations in Uruguay: a reply to Vihervaara et al. (2012). For. Policy Econ. 22, 85–88.
- Patterson, T.M., Coelho, D.L., 2009. Ecosystem services: foundations, opportunities, and challenges for the forest products sector. For. Ecol. Manag. 257 (8), 1637–1646.
- Paudyal, K., Baral, H., Burkhard, B., Bhandari, S.P., Keenan, R.J., 2015. Participatory assessment and mapping of ecosystem services in a data-poor region: case study of community-managed forests in central Nepal. Ecosyst. Serv. 13, 81–92.
- Payn, T., Carnus, J.-M., Freer-Smith, P., Kimberley, M., Kollert, W., Liu, S., Orazio, C., Rodriguez, L., Silva, L.N., Wingfield, M.J., 2015. Changes in planted forests and future global implications. For. Ecol. Manag. 352, 57–67.
- Peng, S.S., Piao, S.L., Zeng, Z.Z., et al., 2014. Afforestation in China cools local land surface temperature. Proc. Natl. Acad. Sci. 11(1), 2915–2919
- Perrings, C., Naeem, S., Ahrestani, F., Bunker, D.E., Burkill, P., Canziani, G., Elmqvist, T., Ferrati, R., Fuhrman, J., Jaksic, F., Kawabata, Z., Kinzig, A., Mace, G.M., Milano, F., 2010. Ecosystem services for 2020. Science 330, 323–324.
- Pirard, R., Petit, H., Baral, H., Achdiawan, R., 2016. Impacts of industrial timber plantations in Indonesia: an analysis of rural populations' perceptions in Sumatra, Kalimantan and Java. Occasional. CIFOR, Bogor, Indonesia, 149.
- Pistorius, T., Schaich, H., Winkel, G., Plieninger, T., Bieling, C., Konold, W., Volz, K.R., 2012. Lessons for REDDplus: a comparative analysis of the German discourse on forest functions and the global ecosystem services debate. For. Policy Econ. 18, 4–12.
- Polasky, S., Lewis, D.J., Plantinga, A.J., Nelson, E., 2014. Implementing the optimal provision of ecosystem services. Proc. Natl. Acad. Sci. USA 111, 6248–6253.

- Pramova, E., Locatelli, B., Djoudi, H., Somorin, O.A., 2012. Forests and trees for social adaptation to climate variability and change. Wiley Interdiscip. Rev. Clim. Change 3, 581–596
- Raudsepp-Hearne, C., Peterson, G.D., Bennett, E.M., 2010. Ecosystem service bundles for analyzing tradeoffs in diverse landscapes. Proc. Natl. Acad. Sci. USA 107, 5242–5247
- Ray, D., Bathgate, S., Moseley, D., Taylor, P., Nicoll, B., Pizzirani, S., Gardiner, B., 2014. Comparing the provision of ecosystem services in plantation forests under alternative climate change adaptation management options in Wales. Reg. Environ. Chang.. http://dx.doi.org/10.1007/s10113-014-0644-6.
- Richardson, D.M., Rejmánek, M., 2011. Trees and shrubs as invasive alien species a global review. Divers. Distrib. 17, 788–809.
- Rodríguez, J.P., Beard, T.D., Bennett, E.M., Cumming, G.S., Cork, S.J., Agard, J., Dobson, A.P., Peterson, G.D., 2006. Trade-offs across space, time, and ecosystem services. Ecol. Soc. 11, 28.
- Rosenthal, A., Verutes, G., McKenzie, E., Arkema, K.K., Bhagabati, N., Bremer, L.L., et al., 2014. Process matters: a framework for conducting decision-relevant assessments of ecosystem services. Int. J. Biodivers. Sci., Ecosyst. Serv. Manag. 15, 1.
- Ruckelshaus, M.H., McKenzie, E., Tallis, H., Guerry, A., Daily, G., Kareiva, P., Polasky, S., Ricketts, T., Bhagabati, N., Wood, S., Bernhardt, J., 2013. Notes from the field: lessons learned from using ecosystem services to inform real-world decisions. Ecol. Econ..
- Sherrouse, B.C., Clement, J.M., Semmens, D.J., 2011. A GIS application for assessing, mapping, and quantifying the social values of ecosystem services. Appl. Geogr. 31, 748–760.
- Smailes, P.J., Smith, D.L., 2001. The growing recreational use of state forest lands in the Adelaide hills. Land Use Policy 18 (2), 137–152.
- Sohngen, B., Sedjo, R., 1999. The Potential Role of Plantations in Future Timber Supply. Resources for the Future, Washington, DC.
- Stanturf, J.A., Palik, B.J., Dumroese, R.K., 2014. Contemporary forest restoration: a review emphasizing function. For. Ecol. Manag. 331, 292–323.
- Taki, H., Okochi, I., Okabe, K., Inoue, T., Goto, H., Matsumura, T., Makino, S., 2013. Succession influences wild bees in a temperate forest landscape: the value of early successional stages in naturally regenerated and planted forests. PLoS One 8.
- Tallis, H., Polasky, S., 2009. Mapping and valuing ecosystem services as an approach for conservation and natural-resource management. Ann. NY Acad. Sci. 1162, 265–283.
- TallisH., RickettsT., GuerryA., WoodS., SharpR., NelsonE., EnnaanayD., WolnyS., OlweroN., Viger-stolK., PenningtonD., MendozaG., AukemaJ., FosterJ., ForrestJ., CameronD., ArkemaK., LonsdorfE., KennedyC., VerutesG., KimC., GuannelG., PapenfusM., ToftJ., MarsikM., BernhardtJ., 2014. InVEST 2.4.4 User's Guide, The Natural Capital Project, Stanford.

- TEEB, 2010. A synthesis of the approach, conclusions and recommendations of TEEBThe Economics of Ecosystems and Biodiversity: Mainstreaming the Economics of Nature:. UNEP, Geneva.
- Turner, J.A., Dhakal, B., Yao, R., Barnard, T., Maunder, C., 2011. Non-timber values from planted forests: recreation in Whakarewarewa forest, New Zealand. J. For. 55,
- UKNEA, 2011. The national ecosystem assessment: synthesis of key findings. UNEP-WCMC. Cambridge.
- Van Dijk, A.I.J.M., Keenan, R.J., 2007. Planted forests and water in perspective. For. Ecol. Manag. 251, 1–9.
- Van Oort, B., Bhatta, L.D., Baral, H., Rai, R.K., Dhakal, M., Rucevska, I., Adhikari, R., 2015. Assessing community values to support mapping of ecosystem services in the Koshi river basin. Nepal. Ecosyst. Serv. 13, 70–80.
- Vihervaara, P., Marjokorpi, A., Kumpula, T., Walls, M., Kamppinen, M., 2012. Ecosystem services of fast-growing tree plantations: a case study on integrating social valuations with land-use changes in Uruguay. For. Policy Econ. 14, 58–68.
- Villa, F., Ceroni, M., Bagstad, K., Johnson, G., Krivov, S., 2009. ARIES (ARtificial Intelligence for Ecosystem Services): a New Tool for Ecosystem Services Assessment, Planning, and Valuation. In Economic Instruments to Enhance the Conservation and Sustainable Use of Biodiversity, Venice.
- Warman, R.D., 2014. Global wood production from natural forests has peaked Biodivers. Conserv. 23, 1063–1078.
- WBCSD, 2014. Biodiversity and Ecosystem Services Scaling Up Business Solutions: Company Case Studies That Help Achieve Global Biodiversity Target. World Business Council for Sustainable Development, Geneva Switzerland.
- WhiteH., 2015. Incorporating Ecosystem Services into Federal Decision Making.

  Memorandum, Executive Office of the President of the United States, Washington.
- World Bank, 2015. The Wealth Accounting and Valuation of Ecosystem Services Global Partnership Program, [Online] (http://www.worldbank.org/en/news/feature/2015/06/15/waves-faq) (accessed on 15 Oct 2015).
- Yao, R.T., Scarpa, R., Turner, J. a, Barnard, T.D., Rose, J.M., Palma, J.H.N., Harrison, D.R., 2014. Valuing biodiversity enhancement in New Zealand's planted forests: socioeconomic and spatial determinants of willingness-to-pay. Ecol. Econ. 98, 90–101.
- Zamorano-Elgueta, C., Rey Benayas, J.M., Cayuela, L., Hantson, S., Armenteras, D., 2015. Native forest replacement by exotic plantations in Southern Chile (1985–2011) and partial compensation by natural regeneration. For. Ecol. Manag. 345, 10–20.
- Zarandian, A., Baral, H., Yavari, A.R., Jafari, H.R., Stork, N.E., Ling, M.A., Amirnejad, H., 2016. Anthropogenic decline of ecosystem services threatens the integrity of the unique Hyrcanian (Caspian) forests in Northern Iran. Forests 7, 51.